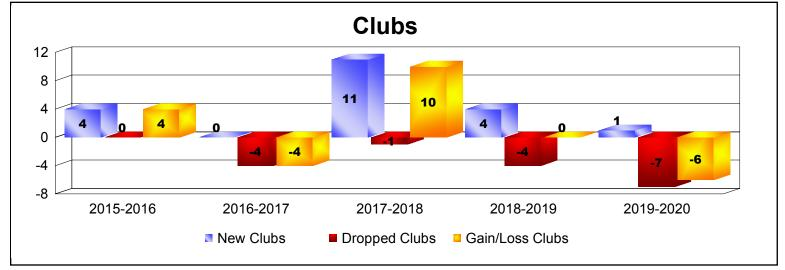
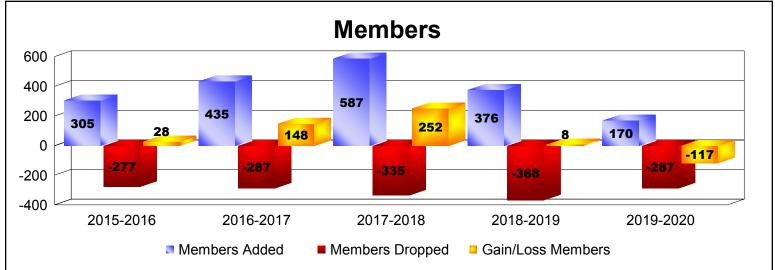
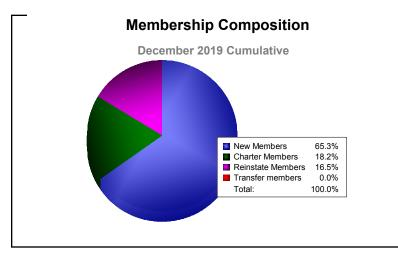
District 316 G

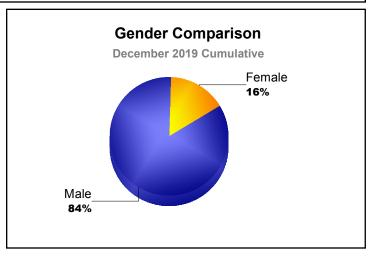
As of December 2019 Cumulative

Year	New Clubs	Dropped Clubs	Gain/ Loss Clubs	New Members	Charter Members	Reinstate Members	Transfer Members	Total Member Added	Total Members Dropped	Gain/ Loss Members
2015-2016	4	0	4	137	96	69	3	305	-277	28
2016-2017	0	-4	-4	404	0	11	20	435	-287	148
2017-2018	11	-1	10	291	265	29	2	587	-335	252
2018-2019	4	-4	0	250	108	17	1	376	-368	8
2019-2020	1	-7	-6	111	31	28	0	170	-287	-117
Average	4	-3	1	239	100	31	5	375	-311	64









MBR0065 Page 1 of 1 1/6/2020 4:34:12AM